Before Starting Work

orper

## **AAHA XHOW**

- chinders. It will ignite tumes from petrol, or gas where there is a danger of explosion. 1. Do not use this vacuum cleaner
- and animals well clear. or could distract you. Keep children safe and that no-one is near to you 2. Make sure that the area is clear and
- where it might get wet. 3. Do not use this cleaner in the rain or

## **WORK AREA**

- company. vacuum cleaner - contact the hire is found damaged, do not use the plugs and all equipment. If anything 1. Check your equipment, cables,
- improvise them. not try to force connections or edubment matches your supply. Do Check that the plug on your .S.
- than you think. Equipment designed moving it about - it may be heavier care not to injure yourself when rransrormer nas been supplied, take mains 230v supply. If a portable power the equipment from a normal portable transformer if you need to hire company will have provided a run off a special 110v supply. The industrial plug fitted is designed to 3. Equipment with a cylindrical yellow

มกอา ระบอดอา กระ Association Europe

The Crescent Birmingham Business Park

**3YT TEB Iludilos** 

:lism3

**ELECTRICAL SAFETY** 

how to stop it.

overneaung.

.8

-9

**'**G

.19W

ail@hae.org.uk ww.hae.org.uk

machines will have a yellow industrial

voltage: it will be 110v or 230v. 110v

Your machine will only operate on one

vacuum cleaner on, you must know

operates. Before you switch the

Check on how the on/off switch

use it on anything that is damp or

collect water or other liquids. Do not

clog up the filter bag and may cause

Prolonged cleaning of fine dusts will

highly flammable mixture in the bag.

and sawdust because it could form a

flammable dusts Like flour, starch

Take care when cleaning up

involving asbestos or

fitted, or a blue industrial plug.

4. This machine is not suitable for work

have either a normal square pin plug

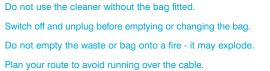
to run directly from 230v mains will

hazardous materials.

7. Do not use this vacuum cleaner to

44 (0) 121 333 4109





- 3. Do not empty the waste or bag onto a fire - it may explode.
- Plan your route to avoid running over the cable. 4.

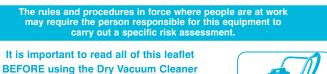
1. 2.

If you think the cable may be cut or damaged in any way, switch off and unplug 5. at the mains before inspecting it. If the cable attached to the vacuum cleaner is damaged, stop using the equipment. Contact the hire company. If an extension cable has been damaged, do not use it again.

Using the Dry Vacuum Cleaner


- Take care not to accidentally pull the plug from the socket. 6.
- Switch off and remove the plug from the socket before leaving the machine 7. unattended.
- If your equipment does not work properly do not attempt to repair it. Contact the 8.
- hire company.
- 9. You may want to read this leaflet again. Please keep it until you finish work.







SHC



(elde)

connections are dry and safe. Make sure that any extension cable

avoiding liquids, sharp edges,

an extension cable between the

metres (160 feet). You must only use

extension cable, not longer than 50

suitably rated heavy duty 110v

instructions, you should only use a

2. If you need to use an extension

110 VOLT MACHINES (YELLOW PLUG)

a blue industrial plug. Read the

either a normal square pin plug fitted, or

plug fitted. 230v machines will have

instructions below for your machine.

not use any 230v extension cables.

guy

special

5h

3. Lay the extension cable out carefully

transformer and the machine.

wollof

the 230v voit socket. Do

transformer directly into

transformer, plug the

J. If you are using a portable

Any unsuffortised reproduction – manually or electronically – is STHICILY prohibited

©Copyright Hire Association Europe April 2011



m Business Park olihull B37 7YE

connections are dry and sate

overheat and could catch fire.

5. Make sure that any extension cable

over it. Unroll it fully or it will

places where vehicles might run

where it might be trapped, and

sharp edges, doorways or windows

longer than 50 metres (160 feet).

suitably rated heavy duty one, not

instructions, you should only use a

cable,

it. Reset the rod according to the

the rcd is working each time you use 2. Use the "TEST" button to check that

you against electric shock if the cable

into the rcd. This will help to protect

230volt socket. Plug your machine

pəɓɓnjd

residual

qevice

suy special

5

TIT t

5

Ś

τ carefully avoiding liquids,

Plug it directly into the rcd.

have not given

the hire company

the nife company. It

instructions given by

follow any special

instructions supplied with it.

or machine get damaged.

directly in to the

(зольве ріи ор віле ріла)

g

**S30 VOLI MACHINES** 

("rcd")

current

əs∩ 'L

3. If you need an

uoisuaixa







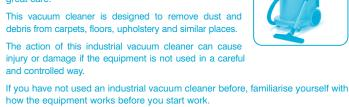
e.org.uk

44 (0) 121 380 4600 44 (0) 121 333 4109

Hire Association Europe 2450 Regents Court The Crescent



Please store this leaflet safely. It may be required for further information



The rules and procedures in force where people are at work may require the person responsible for this equipment to carry out a specific risk assessment.

Plan your work and think ahead to make sure you will always be working safely.

You should have at least the following items of protective equipment: rcd if using

This equipment must not be used by minors, or by anyone under the influence of

This vacuum cleaner is designed for operation by an able bodied adult. Anyone with

either temporary or permanent disability must seek expert advice before using it.

## **Dry Vacuum Cleaner**

**0802** Vacuum cleaner - dry - 110/230v

1. Electricity is dangerous and must always be used with

great care.

and controlled way.

a 230 volt (mains) supply.

drugs or alcohol.

2

4.

5.

7

8